



Kingsway, Chandler's Ford Proposed waiting restrictions

SCALE	1 : 1000
DATE	22/10/2014
DRAWING No.	TM01/01419/001
DRAWN BY	TH
CHECKED BY	SRW





CFH Various - Hiltingbury Road (Kingsway Gardens to Winchester Road)

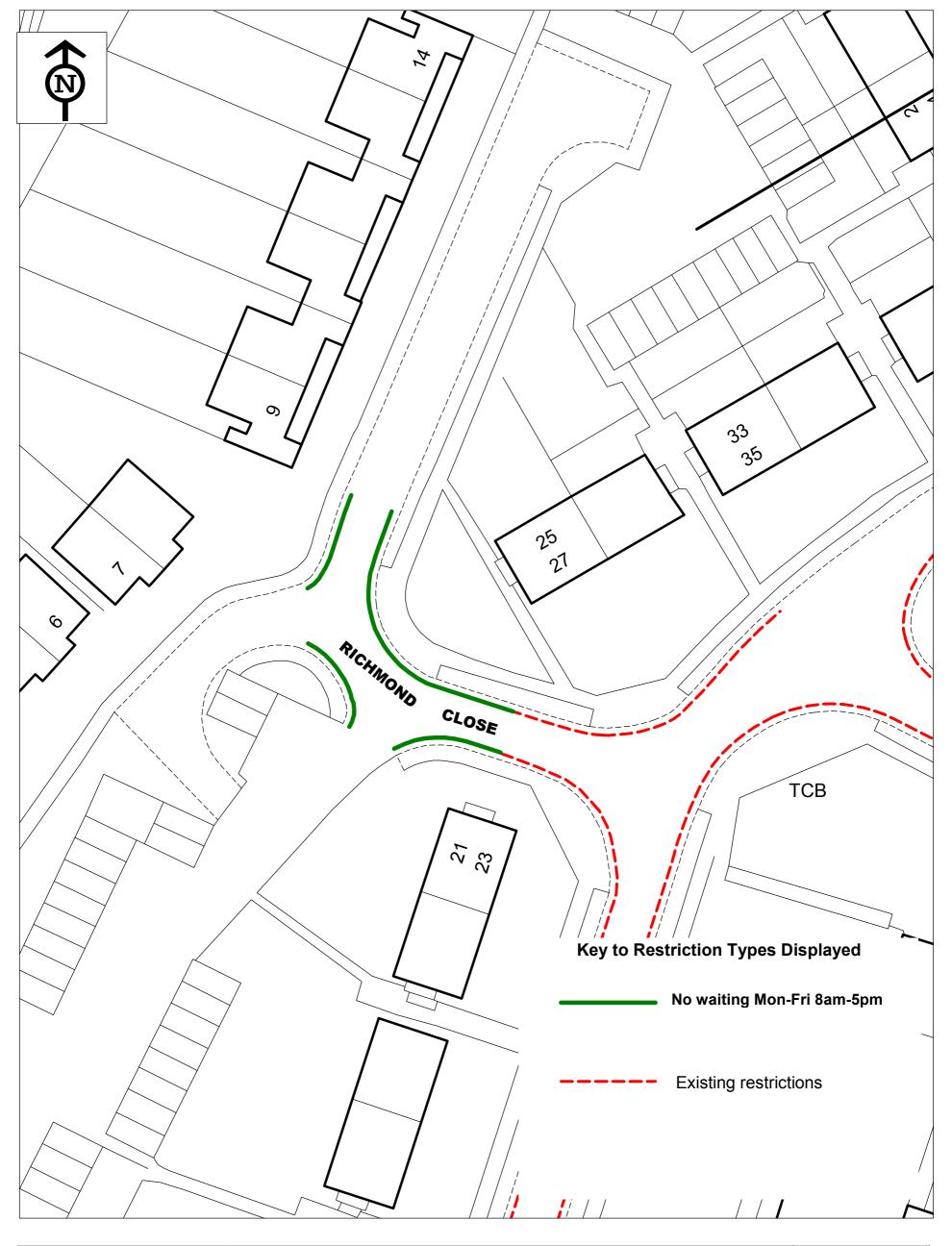
SCALE	1 : 850
DATE	22/05/2015
DRAWING No.	TM01/01419/002RevB
DRAWN BY	кс
CHECKED BY	SRW





CFH Various - Hiltingbury Road (east of Ashdown Road)

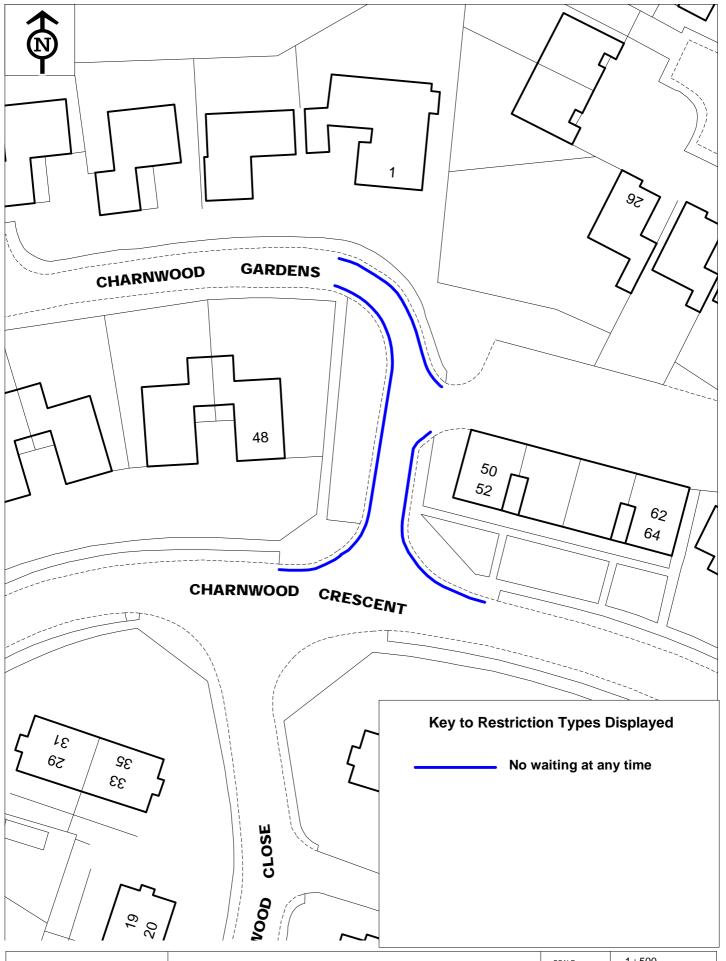
SCALE	NTS
DATE	02/06/2015
DRAWING No.	TM/01/01419/003RevA
DRAWN BY	TH
CHECKED BY	SRW





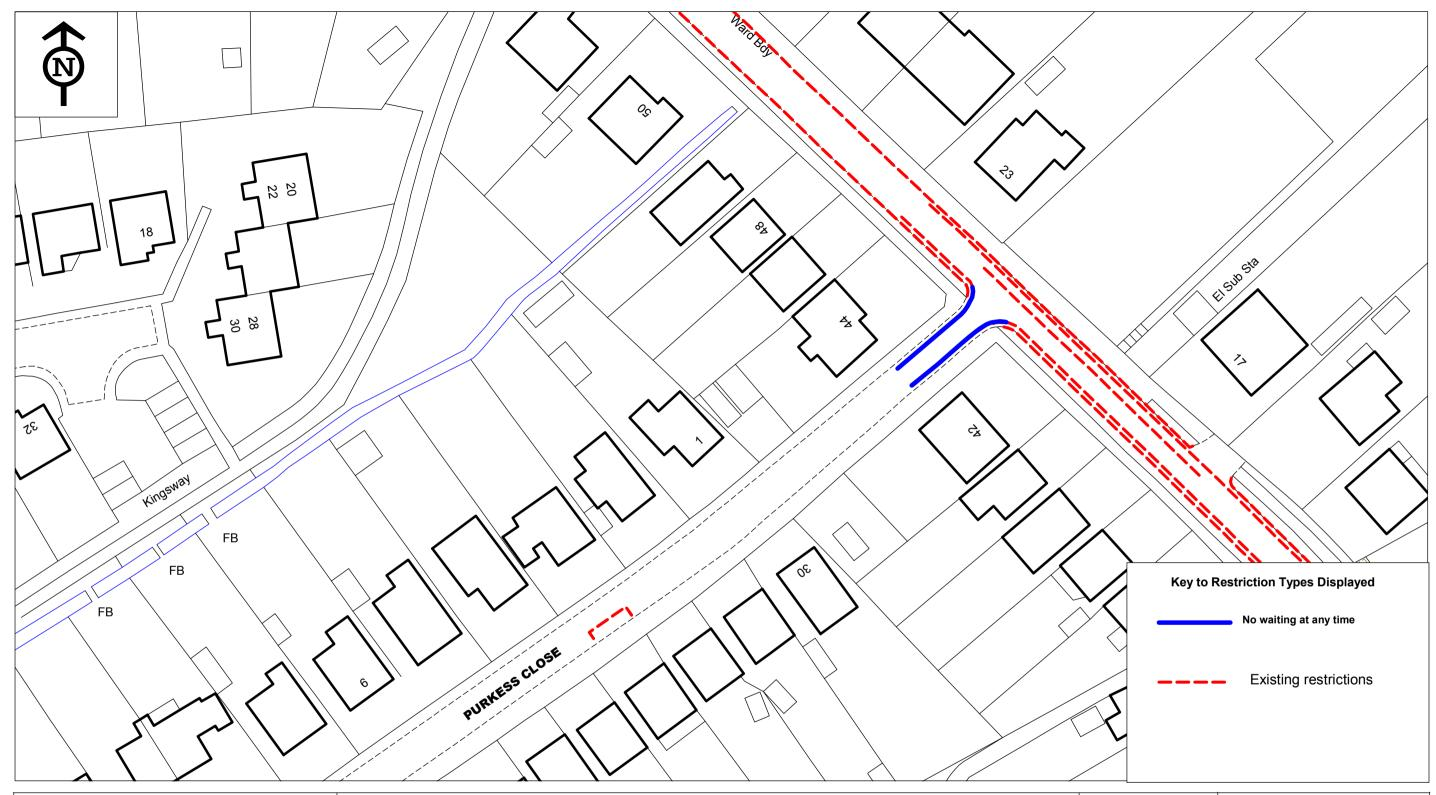
CFH Various - Richmond Close

SCALE	1 : 500
DATE	01/12/2015
DRAWING No.	TM01/01419/004/RevO
DRAWN BY	AD
CHECKED BY	SRW



EASTLEIGH BOROUGH COUNCIL CFH Various - Charnwood Crescent

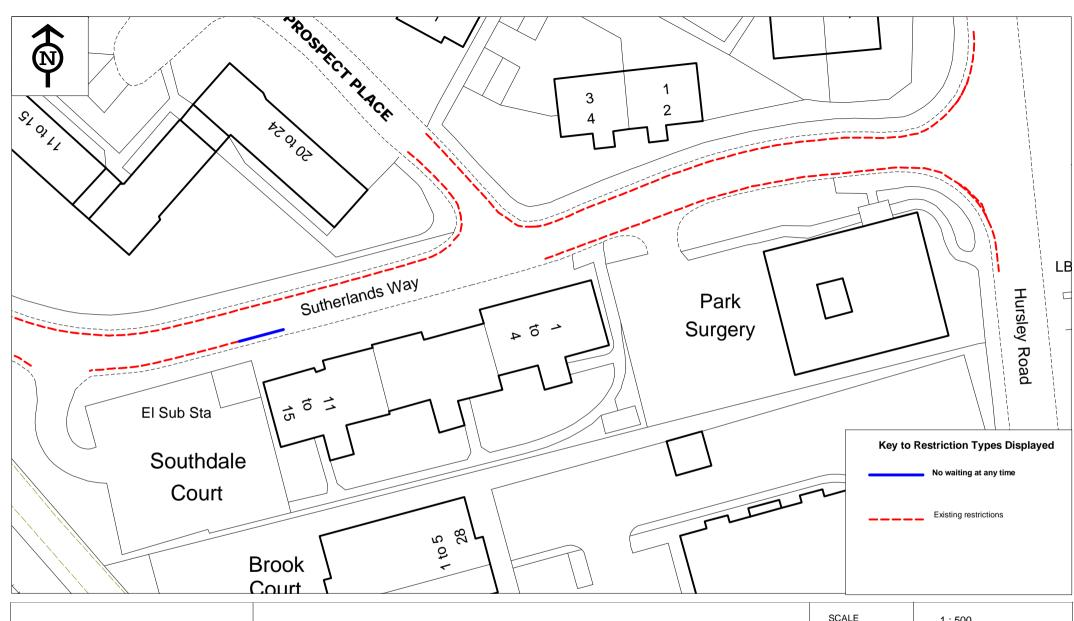
SCALE	1 : 500
DATE	05/01/2015
DRAWING No.	TM01/01419/005
DRAWN BY	TH
CHECKED BY	SRW





CFH Various - Purkess Close

SCALE	1 : 750
DATE	08/12/2015
DRAWING No.	TM01/01419/006/RevB
DRAWN BY	AD
CHECKED BY	SRW





CFH Various - Sutherlands Way

SCALE	1:500
DATE	05/01/2015
DRAWING No.	TM01/01419/007
DRAWN BY	TH
CHECKED BY	SRW





CFH Various - Peverells Wood Avenue

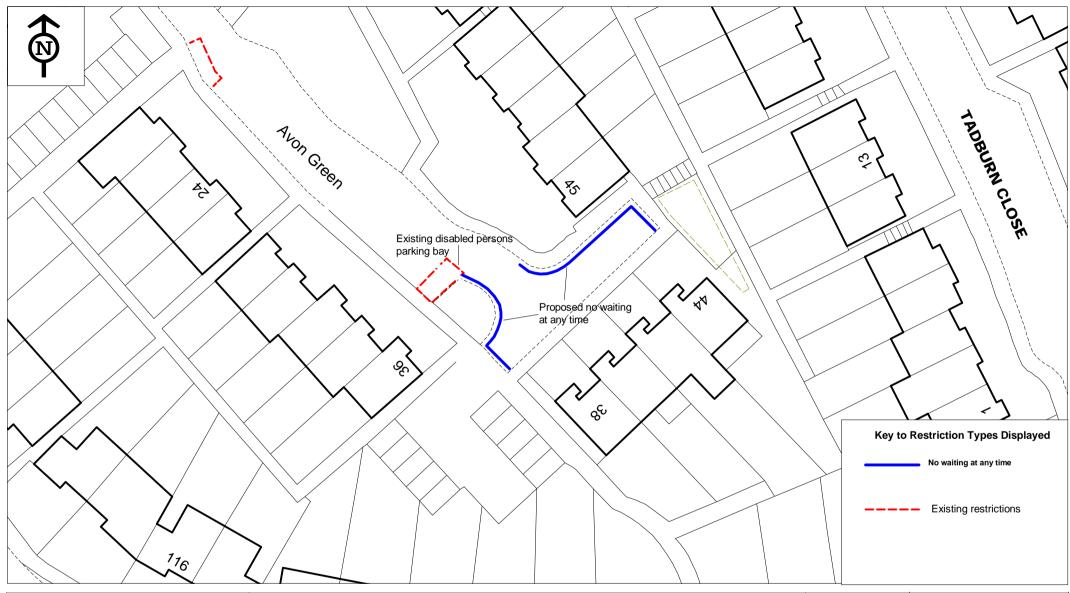
SCALE	1 : 1500
DATE	19/08/2015
DRAWING No.	TM01/01419/008RevB
DRAWN BY	ТН
CHECKED BY	кс





CFH Various - Ribble Close

SCALE	1 : 500
DATE	19/08/2015
DRAWING No.	TM01/01419/009RevB
DRAWN BY	ТН
CHECKED BY	кс





CFH Various- Avon Green

NTS
28/01/2015
TM01/01419/010
ТН
SRW





CFH Various - Shaftesbury Avenue and Skipton Road

SCALE	1:900
DATE	22/05/2015
DRAWING No.	TM01/01419/013RevA
DRAWN BY	КС
CHECKED BY	SRW